

Archdiocese of Atlanta

2010 Annual Report

Dear Friends:

very year at this time, we offer to all, but especially to the Catholics of North and Middle Georgia, a report on the finances of the Archdiocese of Atlanta. This annual accounting is one of the happy obligations of a bishop. I say happy because the report is not simply a record of monies taken in and monies spent, but also a picture of the love of Christ circulating throughout the living body of the Church, and an expression of the trust you have placed in me, a trust which I am blessed to share with those who assist me to insure the secure and sound operation of the Church's many good works.

We are grateful to Brad Wilson, the Chief Financial Officer of the Archdiocese, and his entire staff, for their ongoing oversight of our finances, and for assembling and presenting, in cooperation with the staff of *The Georgia Bulletin*, this 2010 report in a manner that all can understand and appreciate. Due to their efforts, we can see a clear and vibrant explanation of how the local Church works, and the full

extent to which the Church depends on your generosity and good will.

This report may be an accounting, but its substance is far more than headings and numbers, columns and totals—it is a page in the log of an Apostolic journey, as we travel together towards salvation. And I am moved by its publication to recall words of St. Paul, in order to express, in the love of Jesus Christ, my gratitude to you all:


I always thank my God, mentioning you in my prayers, because I hear of the love and the faith which you have for the Lord Jesus and for all God's holy people. I pray that your fellowship in faith may come to expression in full knowledge of all the good we can do for Christ. (Philemon 1: 4-6)

Sincerely yours in Christ,

Mix & Buyang

Wilton D. Gregory

Archbishop of Atlanta



he consolidated financial statements for the Administrative Offices of the Archdiocese of Atlanta for the fiscal years ended June 30, 2010 and 2009 are presented for your review. These statements include the operations of Chancery and several non-profit corporations as disclosed in Note 1 of the report. Parishes, missions, and parish schools publish results separately to their constituents. An unaudited compilation of the results of the parishes, missions, and parish schools is included in the last three pages of this report.

The challenging economic conditions during the fiscal year were a hardship to individuals, families, and communities. Even in these most difficult times, your generosity has been remarkable. As disclosed in the compilation report on page 27, offertory for the approximately 100 parishes and missions

rose by 0.3 percent to \$84.9 million. Only one parish saw offertory decrease by more than 10 percent while ten parishes saw offertory increase by more than 10 percent.

We continue to execute the recommendations developed by the Archdiocesan Planning Council. Due to improved operational effectiveness, the Archdiocesan assessment rate was reduced for the third consecutive year. An additional decrease in the assessment rate is scheduled for next year. We are indebted to the many volunteers who served on the various Committees which serve the Archdiocese.

A positive change in net assets before capital items is our primary measure of annual operating performance. The Archdiocese reported an increase in net assets before capital items of approximately \$21.7 million. The lion's share of the increase, \$13.2 million, is due to contributions to the Catholic Foundation of North Georgia, Inc. The six schools comprising Catholic Education of North Georgia, Inc. account for \$5.2 million of the increase with the funds being used for expansion, capital replacement, and debt repayment. Lastly, \$4.3 million of the increase is due to favorable results in our self-insurance fund.

After reducing administrative cost by 15 percent last year, administrative cost rose 4 percent in fiscal year 2010. Overall, operating expenses rose less than 1 percent.

Our treasury operations remain strong. Liquidity is provided by lines of credit from Wells Fargo Bank. We entered into a new borrowing relationship with two regional banks to broaden our banking relationships. Repayment of debt continues with our school bond debt being reduced by \$2.4 million to \$63.4 million. Other bonds and notes payable were reduced by an additional \$1.4 million. The draw on our lines of credit was reduced by \$4.6 million. In total, our bonds and notes payable were reduced by almost \$8.5 million. Our loans to parishes and other entities

increased slightly to \$78 million.

Our investments total \$91 million. The majority of investments are related to Endowments and Designated Investment Funds as disclosed in Note 8. After two consecutive years of losses, our investment gain for the year was \$7.2 million. The rebound in financial markets was welcome.

Our interest rate swaps show an accounting loss of \$3.0 million which will swing back quickly if interest rates rise to normal levels. Our weighted average fixed interest rate is below 4 percent.

The sum of the reductions in capital items is approximately \$1.9 million. When combined with the positive change in net assets before capital items, the total change in net assets for the year is an increase of \$19.7 million, which is a vast improvement over the reduction in net assets of \$14.8 million last year.

During the year, the Archdiocese purchased a 96,000-square-foot office building on seven acres in Cobb County for \$3.25 million. Renovations are underway and the Chancery operations will occupy the building in the spring of 2011. The current Chancery land and building is on the market to be sold.

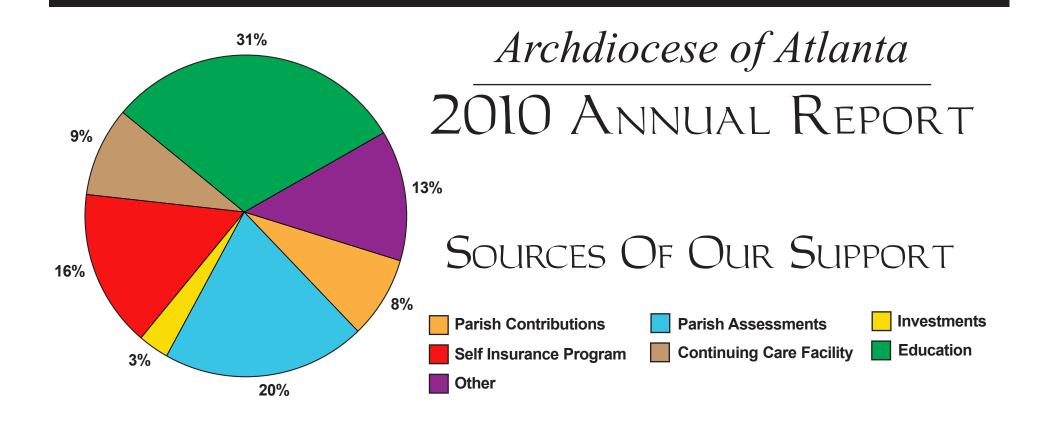
The Finance Office is committed to the highest standards of fiscal integrity and accountability. It is our responsibility to ensure that accounting policies and procedures are being adhered to, and that internal controls are in place and operating so as to safeguard church assets and ensure that all financial activity is accounted for properly. Financial oversight is provided by routine audits and by the Finance Council which is responsible directly to the Archbishop.

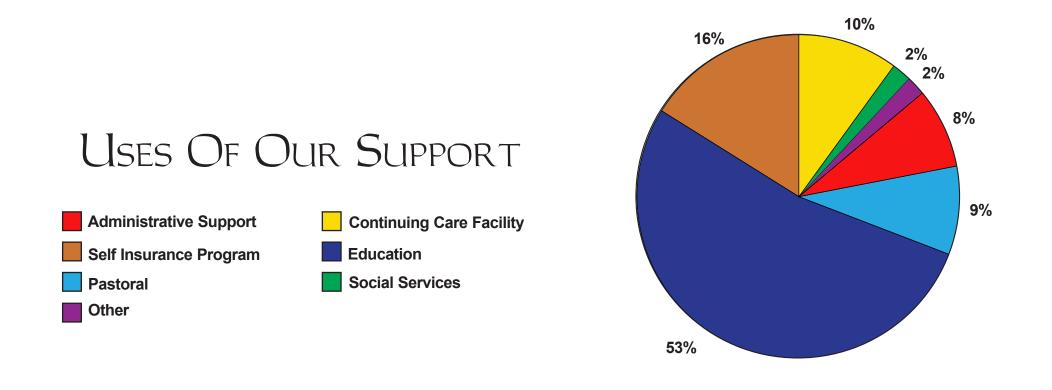
The integrity of these financial statements and the integrity of the underlying financial systems are the responsibility of the Archdiocesan leadership. The public accounting firm of Laney, Boteler & Killinger was engaged to perform an independent audit of the financial statements. Their audit report is included

I thank the Archbishop, Auxiliary Bishop, Vicar General, Pastors, School Principals, and you for the unique opportunity to serve. I look forward to the challenges of the New Year.

Sincerely,

Stadley Wilson
Chief Financial Officer, Archdiocese of Atlanta





His Excellency
The Most Reverend Wilton D. Gregory
Archbishop of Atlanta
Atlanta, Georgia

Independent Auditors' Report

We have audited the accompanying consolidated statements of financial position of the Administrative Offices of the Archdiocese of Atlanta and subsidiaries as of June 30, 2010 and 2009, and the related consolidated statements of activities and cash flows for the years then ended. These consolidated financial statements are the responsibility of management. Our responsibility is to express an opinion on these consolidated financial statements based on our audits.

We conducted our audits in accordance with auditing standards generally accepted in the United States of America. Those standards require that we plan and perform the audit to obtain reasonable assurance about whether the consolidated financial statements are free of material misstatement. An audit includes examining, on a test basis, evidence supporting the amounts and disclosures in the consolidated financial statements. An audit also includes assessing the accounting principles used and significant estimates made by management, as well as evaluating the overall financial statement presentation. We believe that our audits provide a reasonable basis for our opinion.

In our opinion, the consolidated financial statements referred to above present fairly, in all material aspects, the financial position of the Administrative Offices of the Archdiocese of Atlanta and subsidiaries as of June 30, 2010 and 2009, and the changes in their net assets and cash flows for the years then ended in conformity with accounting principles generally accepted in the United States of America.

As discussed in Note 1 to the financial statements, the Administrative Offices of the Archdiocese of Atlanta changed its policy regarding consolidating its subsidiary Catholic Education of North Georgia, Inc.

Laney, Battler** Killinger**

Atlanta, Georgia November 8, 2010



ARCHDIOCESE OF ATLANTA / 2010 ANNUAL REPORT



ADMINISTRATIVE OFFICES OF THE ARCHDIOCESE OF ATLANTA Consolidated Statements of Financial Position (Amounts in Thousands)

Assets

		June 30	, 2010			June 30), 2009	
		Temporarily	Permanently			Temporarily	Permanently	
	Unrestricted	Restricted	Restricted	Total	Unrestricted	Restricted	Restricted	Total
Cash and cash equivalents	\$ 3,899	\$ -	\$ -	\$ 3,899	\$ 5,975	\$ -	\$ -	\$ 5,975
Investments at fair value	27,303	15,188	48,708	91,199	33,553	13,148	39,874	86,575
Escrowed deposits	208			208	207			207
Accounts receivable	8,386			8,386	7,961			7,961
Pledges receivable	4,892			4,892	3,883			3,883
Bequests receivable	7,652			7,652				-
Loans receivable-parishes and agencies	78,151			78,151	77,123			77,123
Property and equipment, net	147,142			147,142	146,385			146,385
Other assets	6,471			6,471	6,398			6,398
Total assets	284,104	15,188	48,708	348,000	281,485	13,148	39,874	334,507
			Liabilities and Net	Assets				
Accounts payable and accrued expenses	18,097	-	-	18,097	20,506	-	-	20,506
Custodial funds payable			5,865	5,865			4,997	4,997
Deposits payable	58,040			58,040	56,473			56,473
Interest rate swap liability	10,337			10,337	7,361			7,361
Deferred revenue	42,669			42,669	43,469			43,469
Demand notes payable	220			220	4,827			4,827
Bonds and notes payable	94,358			94,358	98,198			98,198
Total liabilities	223,721		<u>5,865</u>	229,586	230,834		4,997	235,831
Net assets								
Investment funds	17,396	-	-	17,396	14,591	-	-	14,591
Insurance funds	16,047			16,047	11,835			11,835
Plant funds	1,635			1,635	4,392			4,392
Undesignated	25,305			25,305	19,833			19,833
Restricted		15,188	42,843	58,031		13,148	34,877	48,025
Total net assets	60,383	15,188	42,843	118,414	50,651	13,148	34,877	98,676
Total liabilities and net assets	<u>\$284,104</u>	<u>\$15,188</u>	<u>\$48,708</u>	\$348,000	<u>\$281,485</u>	<u>\$13,148</u>	<u>\$39,874</u>	\$334,507

See notes to consolidated financial statements.

ADMINISTRATIVE OFFICES OF THE ARCHDIOCESE OF ATLANTA Consolidated Statements of Activities (Amounts in Thousands) 3

Permanently			Year Ended	June 30, 2010			Year Ended Ju	ne 30, 2009	
Revenues			Temporarily	Permanently			Temporarily	Permanently	
Parishes and missions		Unrestricted	Restricted	Restricted	Total	Unrestricted	Restricted	Restricted	Total
Contributions \$ 8,238 \$ - \$ - \$ 8,238 \$ 8,559 \$ - \$ - \$ 8,559 \$ Assessments Assessments 21,636 20,654 20,654 20,654 20,654 Continuing care 9,837 9,060 9,837 9,060 9,060 Education 32,827 32,827 32,816 32,816 32,816 1nsurance premiums 17,371 16,512	Revenues								
Assessments 21,636 21,636 20,654 20,654 20,654 Continuing care 9,837 9,837 9,060 9,060 9,060	Parishes and missions								
Continuing care	Contributions		\$ -	\$ -			\$ -	\$ -	
Company	Assessments								
Insurance premiums	Continuing care								
Other contributions 4,013 350 7,965 12,328 2,357 474 428 3,259 Investment income 2,519 796 1 3,316 2,159 1,937 1 4,097 Other 1,073 68 1,073 698 1,006 698 Net assets released from restrictions 3,181 (3,181) - - 1,429 (1,429) -									
Investment income	•								
Other Net assets released from restrictions 1,073 (3,181) 1,073 (3,181) 698 (1,429) - - - - 1,429 (1,429) - <	Other contributions			7,965				428	
Net assets released from restrictions 3,181 (3,181) - - 1,429 (1,429) - - - - - - - - -			796	1			1,937	1	
Total revenues 100,695 (2,035) 7,966 106,626 94,244 982 429 95,655 Expenses Administrative support 7,204 - - 7,204 6,917 - - 6,917 Pastoral 7,793 7,793 7,561 - - 6,917 Education 44,398 44,398 44,665 - 44,665 Social services 1,560 1,560 1,880 1,880 Insurance services 13,129 13,129 12,875 12,875 Continuing care 8,851 <					1,073				698
Expenses Administrative support							<u>(1,429</u>)		
Administrative support 7,204 7,204 6,917 6,917 Pastoral 7,793 7,561 7,561 Education 44,398 44,398 44,665 Social services 1,560 1,560 1,880 Insurance services 13,129 12,875 Continuing care 8,851 8,851 8,857 12,875 Conter 2,040 2,040 1,899 1,899 Total expenses 84,975 84,975 84,384 84,384 Change in net assets before capital additions (reductions) Realized and unrealized gain (loss) on investments 3,135 4,075 - 7,210 (6,521) (8,256) - (14,777) Loss on interest rate swap agreements (2,976) (2,976) (2,976) (3,492) Depreciation and amortization (5,543)	Total revenues	100,695	(2,035)	<u>7,966</u>	106,626	94,244	982	429	<u>95,655</u>
Pastoral 7,793 7,793 7,561 7,561 Education 44,398 44,398 44,665 44,665 Social services 1,560 1,560 1,880 1,880 Insurance services 13,129 13,129 12,875 12,875 Continuing care 8,851 8,851 8,587 8,587 Other 2,040 - - 2,040 1,899 - - 1,899 Total expenses 84,975 - - 84,975 84,384 - - 84,384 Change in net assets before capital additions (reductions) 15,720 (2,035) 7,966 21,651 9,860 982 429 11,271 Capital additions (reductions) Realized and unrealized gain (loss) on investments 3,135 4,075 - 7,210 (6,521) (8,256) - (14,777) Loss on interest rate swap agreements (2,976) (2,976) (3,492) (3,492) Depreciation and amortization (5,543) (5,543) (5,									
Education 44,398 44,398 44,665 44,665 Social services 1,560 1,560 1,880 1,880 Insurance services 13,129 13,129 12,875 12,875 Continuing care 8,851 8,851 8,587 8,587 Other 2,040 - - 2,040 1,899 - - 1,899 Total expenses 84,975 - - 84,975 84,384 - - 84,384 Change in net assets before capital additions (reductions) 15,720 (2,035) 7,966 21,651 9,860 982 429 11,271 Capital additions (reductions) Realized and unrealized gain (loss) on investments 3,135 4,075 - 7,210 (6,521) (8,256) - (14,777) Loss on interest rate swap agreements (2,976) (2,976) (3,492) (3,492) Depreciation and amortization (5,543) (5,543) (5,5420) (5,420)			-	-			-	-	
Social services 1,560 1,560 1,560 1,880 1,880 Insurance services 13,129 13,129 12,875 12,875 Continuing care 8,851 8,851 8,587 8,587 Other 2,040 - - 2,040 1,899 - - 1,899 Total expenses 84,975 - - 84,975 84,975 84,975 84,384 - - 84,384 Change in net assets before capital additions (reductions) 15,720 (2,035) 7,966 21,651 9,860 982 429 11,271 Capital additions (reductions) Realized and unrealized gain (loss) on investments 3,135 4,075 - 7,210 (6,521) (8,256) - (14,777) Loss on interest rate swap agreements (2,976) (2,976) (3,492) (3,492) Depreciation and amortization (5,543) (5,543) (5,540) (5,420)						,			
Insurance services									
Continuing care 8,851 8,851 8,851 8,587 8,587 8,587 Other 2,040 - - 2,040 1,899 - - 1,899 Total expenses 84,975 - - 84,975 84,384 - - 84,384 Change in net assets before capital additions (reductions) 15,720 (2,035) 7,966 21,651 9,860 982 429 11,271 Capital additions (reductions) Realized and unrealized gain (loss) on investments 3,135 4,075 - 7,210 (6,521) (8,256) - (14,777) Loss on interest rate swap agreements (2,976) (2,976) (3,492) (3,492) Depreciation and amortization (5,543) (5,543) (5,5420) (5,420)		,				,			
Other 2,040 - - 2,040 1,899 - - 1,899 Total expenses 84,975 - - 84,975 84,384 - - 84,384 Change in net assets before capital additions (reductions) 15,720 (2,035) 7,966 21,651 9,860 982 429 11,271 Capital additions (reductions) Realized and unrealized gain (loss) on investments 3,135 4,075 - 7,210 (6,521) (8,256) - (14,777) Loss on interest rate swap agreements (2,976) (2,976) (3,492) (3,492) Depreciation and amortization (5,543) (5,543) (5,420) (5,420)									
Total expenses 84,975 - - 84,975 84,384 - - 84,384 Change in net assets before capital additions (reductions) 15,720 (2,035) 7,966 21,651 9,860 982 429 11,271 Capital additions (reductions) Realized and unrealized gain (loss) on investments 3,135 4,075 - 7,210 (6,521) (8,256) - (14,777) Loss on interest rate swap agreements (2,976) (2,976) (3,492) (3,492) Depreciation and amortization (5,543) (5,543) (5,420) (5,420)									
Change in net assets before capital additions (reductions) 15,720 (2,035) 7,966 21,651 9,860 982 429 11,271 Capital additions (reductions) Realized and unrealized gain (loss) on investments 3,135 4,075 - 7,210 (6,521) (8,256) - (14,777) Loss on interest rate swap agreements (2,976) (2,976) (3,492) Depreciation and amortization (5,543) (5,543) (5,420) (5,420)									
capital additions (reductions) 15,720 (2,035) 7,966 21,651 9,860 982 429 11,271 Capital additions (reductions) Realized and unrealized gain (loss) on investments 3,135 4,075 - 7,210 (6,521) (8,256) - (14,777) Loss on interest rate swap agreements (2,976) (2,976) (3,492) (3,492) Depreciation and amortization (5,543) (5,543) (5,420) (5,420)	rotai expenses	84,975			84,975	84,384			84,384
Capital additions (reductions) Realized and unrealized gain (loss) on investments 3,135 4,075 - 7,210 (6,521) (8,256) - (14,777) Loss on interest rate swap agreements (2,976) (2,976) (3,492) (3,492) Depreciation and amortization (5,543) (5,543) (5,420) (5,420)	Change in net assets before								
Realized and unrealized gain (loss) on investments 3,135 4,075 - 7,210 (6,521) (8,256) - (14,777) Loss on interest rate swap agreements (2,976) (2,976) (3,492) Depreciation and amortization (5,543) (5,543) (5,420) (5,420)	capital additions (reductions)	15,720	(2,035)	7,966	21,651	9,860	982	429	11,271
gain (loss) on investments 3,135 4,075 - 7,210 (6,521) (8,256) - (14,777) Loss on interest rate swap agreements (2,976) (2,976) (3,492) (3,492) Depreciation and amortization (5,543) (5,543) (5,420) (5,420)									
Loss on interest rate swap agreements (2,976) (2,976) (3,492) (3,492) (3,492) Depreciation and amortization (5,543) (5,543) (5,420) (5,420)									
swap agreements (2,976) (2,976) (3,492) Depreciation and amortization (5,543) (5,543) (5,420)	• ,	3,135	4,075	-	7,210	(6,521)	(8,256)	-	(14,777)
Depreciation and amortization (5,543) (5,543) (5,420) (5,420)									
Loss on disposal of property		(5,543)			(5,543)	(5,420)			(5,420)
		(405)			(105)	(24)			(24)
and equipment (105) (105) (34) (34) Other FASB ASC 715 pension costs (499) (499) (2,324) (2,324)									
Other FASB ASC 715 pension costs (499) - - (499) - - (2,324) - - (2,324) Total capital additions (reductions) (5,988) 4,075 - (1,913) (17,791) (8,256) - (26,047)			4.075				(0.256)		
Total capital additions (reductions) (5,988) 4,075 - (1,913) (17,791) (8,256) - (26,047)	rotal capital additions (reductions)	(5,988)	4,075		(1,913)	(17,791)	<u>(8,236</u>)		(20,047)
Change in net assets 9,732 2,040 7,966 19,738 (7,931) (7,274) 429 (14,776)		9,732	2,040	7,966	19,738			429	(14,776)
Reclassification of beginning net assets (14,821) 14,821		-	-	-	-	, , ,		-	-
Net assets at beginning of year <u>50.651</u> <u>13.148</u> <u>34.877</u> <u>98.676</u> <u>73.403</u> <u>5.601</u> <u>34.448</u> <u>113.452</u>	Net assets at beginning of year	<u>50,651</u>	13,148	34,877	98,676	73,403	5,601	34,448	113,452
Net assets at end of year <u>\$60,383</u> <u>\$15,188</u> <u>\$42,843</u> <u>\$118,414</u> <u>\$50,651</u> <u>\$13,148</u> <u>\$34,877</u> <u>\$98,676</u>	Net assets at end of year	\$60,383	<u>\$15,188</u>	\$42,843	\$118,414	<u>\$50,651</u>	<u>\$13,148</u>	\$34,877	\$ 98,676

See notes to consolidated financial statements.



4

6

ADMINISTRATIVE OFFICES OF THE ARCHDIOCESE OF ATLANTA

Consolidated Statements of Cash Flows (Amounts in Thousands)

	Year Ende	d June 30,
	2010	2009
Cash flows from operating activities	¢40.700	C(44 770)
Change in net assets Adjustments to reconcile change in net assets	\$19,738	\$(14,776)
to cash provided by operating activities Depreciation and amortization	E E 4 2	E 420
Amortization of entrance fees	5,543	5,420
	(970) 105	(967) 34
Loss on disposal of property and equipment Realized and unrealized (gain) loss on investments	(7,210)	14.777
Loss on interest rate swap agreements	2,976	3.492
Restricted contributions		(428)
In-kind contributions	(7,966) (193)	(36)
Increase in accounts receivable		
	(599)	(2,638)
Increase in pledges receivable Increase in bequest receivable	(1,010) (7,652)	(641)
Increase in other assets	(11)	(2,507)
Increase (decrease) in accounts payable	(11)	(2,307)
and accrued expenses	(2,265)	7,400
Deferred revenues	(1,037)	(14)
Net cash (used) provided by operating activities	(551)	9.116
net cash (asea) provided by operating activities	(331)	3,110
Cash flows from investing activities		
Proceeds from sale and maturity of investments	75,125	91,720
Purchase of investments	(72,540)	(88,338)
Net increase in entrance fee escrow fund	(0)	(1)
Parish and mission loans	(19,015)	(32,070)
Parish and mission loan repayments	17,988	29,461
Proceeds from sale of property and equipment	35	9
Purchase of property and equipment	(6,273)	<u>(9,547</u>)
Net cash used by investing activities	(4,680)	<u>(8,766</u>)
Cash flows from financing activities		
Decrease in demand notes payable	(4,607)	(3,868)
Proceeds from bonds and notes payable	-	10,000
Payments on bonds and notes payable	(3,840)	(2,892)
Proceeds from residents entrance fees	1,203	1,707
Restricted contribution received	7,966	429
Parish and mission deposits received	32,260	24,856
Parish and mission deposits paid	(30,694)	(26,645)
Increase (decrease) in custodial funds payable	867	(927)
Net cash provided by financing activities	<u>3,155</u>	2,660
Net increase (decrease) in cash and cash equivalents	(2,076)	3,010
Cash and cash equivalents, beginning of the year	5,975	2,965
Cash and cash equivalents, end of the year	\$ 3,899	\$ 5,975

ADMINISTRATIVE OFFICES OF THE ARCHDIOCESE OF ATLANTA

Notes to Consolidated Financial Statements June 30, 2010 and 2009

Temporarily Restricted Net Assets

See notes to consolidated financial statements.

Temporarily restricted net assets are utilized to account for contributions that are donor-restricted for uses which have not yet been fulfilled either in time or by purpose.

Permanently Restricted Net Assets

Permanently restricted net assets are utilized to account for true endowments whereby the donor has permitted the Archdiocese to use the income for operations, but has prohibited the use of principal.

Income Taxes

The Archdiocese is a religious organization exempt from income taxes under Section 501(a) of the Internal Revenue Code. Accordingly, no provision for income taxes has been included in the financial statements.

Cash and Cash Equivalents

For purposes of the statement of cash flows, the Archdiocese considers all unrestricted highly liquid investments with a maturity of three months or less when purchased to be cash equivalents.

Investments in marketable securities

The Archdiocese carries investments in marketable securities with readily determinable fair values and all investments in debt securities at their fair values in the statements of financial position. Unrealized gains and losses are recognized as changes in net assets in the periods they occur. Investment income and realized and unrealized gains and losses are included in the change in net assets in the accompanying statements of activities.

Accounts receivable

Accounts receivable are primarily due from Archdiocesean parishes, missions, and schools for insurance premiums and assessments owed to the Administrative Offices. The carrying amounts of receivables have been reduced by a valuation allowance of \$1,773,000 and \$503,000 at June 30, 2010 and 2009, respectively.

ADMINISTRATIVE OFFICES OF THE ARCHDIOCESE OF ATLANTA

Notes to Consolidated Financial Statements June 30, 2010 and 2009

Note 1 - Summary of significant accounting policies

Basis of reporting

The accompanying consolidated financial statements include the accounts and transactions of the Administrative Offices of the Archdiocese of Atlanta and the accounts and transactions of the following separate legal entities which are affiliated with or related to the Administrative Offices of the Archdiocese of Atlanta:

AoA Properties Holding, Inc.
Catholic Construction Services, Inc.
Catholic Continuing Care Retirement Communities, Inc.
Catholic Education of North Georgia, Inc.
The Catholic Foundation of North Georgia, Inc.

Catholic Education of North Georgia, Inc. (CENGI) owns and operates six schools within the Archdiocese of Atlanta. Prior to 2010, the Archdiocese included in its consolidated financial statements substantially all of the CENGI assets, liabilities, capital expenses, and school subsidies, but did not include the school operations or the school operating assets and liabilities. Beginning in 2010, the Archdiocese began including the CENGI school operations and school operating assets and liabilities in its consolidated financial statements. The 2009 financial statements have been restated to include the operations and the operating assets and liabilities of the CENGI schools. Including the CENGI school operations in the consolidated financial statements increased the change in net assets by \$1,607,726 and \$1,781,016 in 2010 and 2009, respectively.

All of the consolidated organizations are collectively referred to in this report as the Archdiocese. All significant intercompany transactions have been eliminated in consolidation.

Subsidies to auxiliary services and programs are included but detailed operations of such subsidized activities are not included in the accounts of the Administrative Offices and, accordingly, are not included in the accompanying consolidated financial statements. Moreover, this report does not include the financial statements of the parishes and missions of the Archdiocese of Atlanta.

Revenues, expenses, gains, losses, and net assets of the Archdiocese are classified based on the existence or absence of donor-imposed restrictions and are reported as follows:

Unrestricted Net Assets

Unrestricted net assets are utilized to account for support from parishes and missions and other revenues that are unrestricted in nature. Donor-restricted contributions whose restrictions are met in the year of contribution are reported as unrestricted support.

ADMINISTRATIVE OFFICES OF THE ARCHDIOCESE OF ATLANTA

Notes to Consolidated Financial Statements

June 30, 2010 and 2009

Pledges and bequests receivable

Promises to give that are scheduled to be received after the end of the reporting period are shown as increases in temporarily restricted net assets and reclassified to unrestricted net assets when the purpose or time restriction is met. Promises to give subject to donor-imposed restrictions that the corpus is maintained permanently are recognized as increases in permanently restricted net assets. Conditional promises to give are not recognized until they become unconditional, that is, when the conditions on which they depend are substantially met. Contributions to be received after one year are discounted at the risk-free rate and carried at the present value of estimated future cash flows. Amortization of the discount is recorded as contribution revenue.

The Archdiocese uses the allowance method to determine uncollectible unconditional promises receivable. The allowance is based on prior years' experience and management's analysis of specific promises made.

Use of estimates

The preparation of financial statements in conformity with generally accepted accounting principles requires management to make estimates and assumptions that affect the reported amount of assets and liabilities and disclosure of contingent assets and liabilities at the date of the financial statements and the reported amount of revenues and expenses during the reporting periods. Actual results could differ from the estimates.

Property and equipment

Property and equipment are recorded at cost if acquired by purchase and at fair market value at the date of receipt if acquired by gift. Maintenance and repairs are charged to operations and major improvements are capitalized. Upon retirement, sale or other disposition, the cost and accumulated depreciation are eliminated from the accounts and any gain or loss is included in the statements of activities. Property and equipment at June 30, 2010 and 2009, consisted of the following:

	2010	2009
Land	\$ 21,713,219	\$ 21,702,580
Land improvements	4,288,128	4,236,559
Buildings	139,793,647	139,963,892
Furniture and equipment	23,936,703	25,540,505
Automobiles	1,323,756	1,253,873
Construction in progress	4,657,029	
	195,712,482	192,697,409
Less accumulated depreciation	<u>(48,570,870</u>)	(46,312,796)
Property and equipment, net	<u>\$147,141,612</u>	<u>\$146,384,613</u>

ARCHDIOCESE OF ATLANTA / 2010 ANNUAL REPORT

10

ADMINISTRATIVE OFFICES OF THE ARCHDIOCESE OF ATLANTA

Notes to Consolidated Financial Statements June 30, 2010 and 2009

Depreciation is computed using the straight-line method over the following estimated useful

Land improvements 15 years
Buildings 40-50 years
Furniture and equipment 3-10 years
Automobiles 5-7 years

Depreciation expense for 2010 and 2009 was \$5,311,390 and \$5,187,203, respectively.

Land, buildings and equipment are pledged in part to secure bonds payable (Note 5).

Construction in progress consists of costs incurred on construction projects that have not been completed and placed in service as of year-end. At June 30, 2010, construction in progress primarily consisted of renovations to an office building purchased by the Archdiocese in Smyrna, Georgia. The building was under renovation at June 30, 2010, and work is expected to be completed in February 2011.

Deferred charges

Costs incurred for issuance of bonds to finance schools and a life care facility are included in other assets in the consolidated statements of financial position and are being amortized over the term of the related bonds.

Contributions

Contribution revenues are recorded as increases in unrestricted net assets unless use of the related asset is limited by donor-imposed restrictions that are not fulfilled in the accounting period. Contributions subject to donor-imposed restrictions are recorded as temporarily restricted support and are reclassified to unrestricted support when the donor-imposed restriction has been fulfilled or the stipulated time period has elapsed.

Revenue recognition - Catholic Continuing Care Retirement Communities, Inc.

Revenues for Catholic Continuing Care Retirement Communities, Inc. (CCCRC) are primarily generated from monthly fees for the independent living units, amortization of entrance fees, and monthly fees and per diem charges for assisted living units and skilled nursing beds. Additional revenue is also generated from ancillary services such as activity fees, additional housekeeping, guest meals, and beauty services.

Entrance fees that are expected to be non-refundable to the resident are recorded as deferred revenue and are amortized into revenue using the straight-line method over the estimated remaining life expectancy of the resident, as determined by actuarial life

ADMINISTRATIVE OFFICES OF THE ARCHDIOCESE OF ATLANTA

Notes to Consolidated Financial Statements June 30, 2010 and 2009

The Archdiocese administers a deposit and loan plan for the parishes. Parishes may deposit any excess funds with the Administrative Office. The Administrative Office uses the funds on deposit to loan to other parishes. Interest on these deposits is credited at the rate of 3.75%.

Note 5 - Bonds and notes payable

Bonds and notes payable consist of the following at June 30, 2010 and 2009:

	2010	2009
Tax-Exempt Adjustable Mode Educational Facilities Revenue Bonds dated February 1, 1999, and maturing April 1, 2024	\$20,600,000	\$21,700,000
Tax-Exempt Adjustable Mode Educational Facilities Revenue Bonds dated February 1, 1999, and maturing April 1, 2024.	3,200,000	3,400,000
Tax-Exempt Adjustable Mode Educational Facilities Revenue Bonds dated March 1, 1999, and maturing April 1, 2024.	13,700,000	14,500,000
Tax-Exempt Variable Rate Educational Facilities Revenue Bonds dated December 19, 2002, and maturing April 1, 2028.	19,035,000	19,275,000
Tax-Exempt Variable Rate Educational Facilities Revenue Bonds dated December 19, 2002, and maturing April 1, 2028.	6,840,000	6,940,000
Development Authority of Fulton County Tax-Exempt Variable Rate Revenue Bonds (CCCRC bonds) dated April 1, 2004, and maturing April 1, 2034.	22,150,000	22,550,000
Unsecured bank note payable in the original amount of \$10,000,000 with interest at LIBOR plus 1.875%. The note requires monthly payments of \$83,333 plus interest with a final balance of		
\$6,833,333 due on June 30, 2012.	8,833,000 \$94,358,000	9,833,000 \$98,198,000

ADMINISTRATIVE OFFICES OF THE ARCHDIOCESE OF ATLANTA

Notes to Consolidated Financial Statements June 30, 2010 and 2009

expectancy tables. The remaining life expectancy is re-evaluated annually and amortization periods adjusted accordingly. Entrance fees that are refundable to the resident to the extent of subsequent re-occupancy proceeds are recorded as deferred revenue and are amortized into revenue using the straight-line method over the estimated remaining useful life of the facility.

Residency agreements

All residents at Catholic Continuing Care Retirement Communities are required to sign a residency agreement that defines the terms of their residency at the Community. The residency agreement requires an entrance fee ranging from approximately \$191,000 to \$505,000. The entrance fee is 80%, 90%, or 95% refundable at the time the resident no longer lives at the Community. Except under special circumstances stipulated in the agreement, residents receive their refund after receipt of sufficient proceeds to fully refund the obligation from the next remarketing and occupancy of a similar residence.

Note 2 - Investments

At June 30, 2010 and 2009, investments consisted of the following:

		2010		103
	Fair		Fair	
	Value	Cost	Value	Cost
Short-term investments	\$ 5,648,154	\$ 5,648,154	\$11,365,692	\$11,365,692
U. S. Treasury obligations	19,595,322	19,119,108	18,280,527	18,184,506
Marketable equity securities	34,556,957	37,537,384	31,337,655	35,291,573
Equity mutual funds	15,211,850	15,692,011	11,190,509	13,742,862
Marketable debt securities	15,957,596	15,041,104	14,192,533	13,966,605
Debt mutual funds	229,282	216,174	208,399	207,000
	\$91,199,161	\$93,253,935	\$86,575,315	\$92,758,238

Note 3 - Pledges receivable

Pledges receivable of \$4,892,000 and \$3,883,000 at June 30, 2010 and 2009, respectively, represent unconditional promises to give. Substantially all of the pledges are due in less than one year. Pledges receivable at June 30, 2010 and 2009, have been reduced by a valuation allowance of \$633,000 and \$655,000, respectively.

Note 4 - Loans receivable and deposits payable

The amounts due from parishes relate primarily to interest-bearing loans made to the parishes and agencies by the Administrative Offices. Interest rates range from 0% to 6%. Loans receivable have been reduced by a \$250,000 and \$90,000 allowance for uncollectible loans at June 30, 2010 and 2009, respectively.

ADMINISTRATIVE OFFICES OF THE ARCHDIOCESE OF ATLANTA

11

Notes to Consolidated Financial Statements June 30, 2010 and 2009

Maturities of bonds and notes payable are as follows:

Year Ending June 30,	Amount
2011	\$ 3,950,000
2012	10,888,000
2013	3,155,000
2014	3,355,000
2015	3,455,000
2016-2034	69,555,000
	\$94,358,000

All of the educational bonds require monthly or quarterly interest payments and mature in varying annual amounts through April 1, 2028. The bonds are secured by bank letters of credit and various school properties owned by Catholic Education of North Georgia, Inc. Interest on the bonds varies weekly. The rates at June 30, 2010, were .30% to .40%. As discussed in Note 6, the Archdiocese has entered into various interest rate swap agreements that provide for fixed rates of interest on the bonds.

The CCCRC bonds are secured by a bank letter of credit, a Keep Well agreement and substantially all of the CCCRC assets. The bonds are subject to a variable interest rate which was .32% at June 30, 2010. The entire principal balance of the bonds was originally due on April 1, 2034. During the year ended June 30, 2009, the letter of credit was amended to require annual principal payments beginning April 1, 2009. Under the Keep Well agreement, the Archdiocese of Atlanta has committed to fund any operating deficits, as defined in the agreement, of CCCRC up to \$3,000,000.

At June 30, 2010, the Archdiocese had available five unsecured bank lines of credit totaling \$37,000,000. Both of the notes are payable on demand and bear interest at LIBOR plus .70% to LIBOR plus 2.2% (1.05% to 2.55% at June 30, 2010). The total outstanding under the demand notes at June 30, 2010 and 2009, was \$220,000 and \$4,827,000, respectively. The Archdiocese is required to comply with various covenants in relation to the lines of credit. The Archdiocese is in compliance with these requirements as of June 30, 2010 and 2009.

Interest expense to the Archdiocese on bonds and demand notes payable and interest paid on deposits from parishes and agencies (Note 4) totaled \$8,139,733 and \$8,456,222 for the years ended June 30, 2010 and 2009, respectively. Cash payments for interest totaled \$8,687,286 and \$8,034,145 for fiscal years 2010 and 2009, respectively.

12



ADMINISTRATIVE OFFICES OF THE ARCHDIOCESE OF ATLANTA

Notes to Consolidated Financial Statements June 30, 2010 and 2009

Interest expense for the years ended June 30, 2010 and 2009, is reported in the statement of activities as follows:

	2010	2009
Interest included in subsidized school operations	\$3,222,287	\$3,506,487
Interest included in CCCRC operations	1,253,351	1,325,707
Interest charged against loan fund income (Note 4)	3,664,095	3,624,028
	\$8,139,733	\$8,456,222

Note 6 - Interest rate swap agreements

In order to mitigate its exposure to interest rate fluctuations, the Archdiocese entered into various interest rate swap agreements that provide for fixed rates of interest on the school bonds, CCCRC bonds and note payable (Note 5). The purpose of entering into these swaps is to eliminate long-term interest rate variability by converting LIBOR-based variable-rate payments to fixed-rate payments. The Archdiocese's interest rate swap agreements have been designed and qualify as cash flow hedging instruments. The fair value of the liabilities represent the discounted amount the Archdiocese would have to pay the bank to terminate the agreements before the respective balance sheet dates. The change in fair value of the interest rate swap agreements is recorded in the statement of activities as a gain or loss on interest rate swap agreements. The Archdiocese has no plans to terminate the interest rate swap agreements prior to the expiration date of the agreements.

By using a derivative financial instrument to hedge its exposure to changes in interest rates, the Archdiocese exposes itself to credit and market risk. Credit risk is the failure of the counter party to perform under the terms of the derivative contract. When the fair value of a derivative contract is positive, the counter party owes the Archdiocese, which creates credit risk for the Archdiocese. When the fair value of a derivative contract is negative the Archdiocese owes the counter party and, therefore, it does not possess credit risk. The Archdiocese minimized the credit risk in derivative instruments by entering into transactions with high-quality counter parties.

Market risk is an adverse effect on the value of a financial instrument that results from a change in interest rates. The market risk associated with interest rate contracts is managed by establishing the monitoring parameters that limit the types and degree of market risk may be undertaken.

ADMINISTRATIVE OFFICES OF THE ARCHDIOCESE OF ATLANTA

Notes to Consolidated Financial Statements June 30, 2010 and 2009

The table below summarizes the swap information reported in the financial statements as of June 30, 2010 and 2009, and for the years then ended.

Issue	Effective Date	Expiration Date	Notiona	I Amount	Fixed Interest Rate	Vari Interes as		Fair \ of Asset (L Staten Financial	iability) in ent of	on inte Swap Agr	(loss) rest rate eements in of Activities
			June	30,		June		June		Jun	
			2010	2009		2010	2009	2010	2009	2010	2009
School Bonds	1/1/2004	10/1/2008	\$ -	\$ -	3.10%	0.00000%	0.00000%	\$ -	\$ -	\$ -	\$ 65,514
School Bonds	4/1/2004	10/4/2014	19,600,000	20,650,000	4.53%	0.20578%	0.25613%	(2,320)	(820,489)	818,169	92,847
School Bonds	1/1/2007	1/4/2010	-	26,230,000	3.87%	0.00000%	0.22400%	-	(481,624)	481,624	171,065
School Bonds	10/1/2008	10/1/2017	17,900,000	18,950,000	3.58%	0.20578%	0.25613%	(1,936,369)	(1,510,326)	(426,043)	(849,292)
CCCRC Bonds	5/15/2008	5/1/2017	22,150,000	22,550,000	3.90%	0.29467%	0.35633%	(2,442,953)	(1,538,887)	(904,066)	(697,537)
Note Payable	4/6/2009	6/30/2010	8,833,000	9,833,000	3.80%	2.22875%	2.19500%	(167,525)	5,627	(173,152)	5,627
School Bonds	1/4/2010	7/1/2020	25,910,000	26,230,000	3.25%	0.20578%	0.22400%	(3,304,103)	(1,447,654)	(1,856,449)	(1,605,895)
			94,393,000	124,443,00				(7,853,270)	(5,793,353)	(2,059,917)	(2,817,671)

The Archdiocese has also entered into additional interest rate swap agreements that have future effective dates as follows:

	Issue	Effective Date	Expiration Date	Notional Amount	Fixed Interest Rate	Vari Interes as		of Asset (L Staten Financial	nent of	on inter Swap Agre	rest rate eements in of Activities
5	School Bonds	7/1/2010	10/1/2014	June 30, 2010 2009 \$19,600,000 \$19,600,000	4.53%	June 2010 0.20578%	2009 0.25613%	2010 \$(2,483,171)	30, 2009 \$(1,567,306)	2010 \$ (915,865)	2009 \$ (674,738)
1	Total			\$113,993,000 \$144,043,000				\$(10,336,441)	\$(7,360,659)	\$(2,975,782)	\$(3,492,409)

Note 7 - Contingencies

The Archdiocese has been named defendant in various civil lawsuits. The Archdiocese considers all of these suits to be without basis and plans to vigorously contest the claims. The likely outcome of the various lawsuits cannot be determined.

Note 8 - Endowment and designated investment funds

Permanently restricted net assets include 22 donor-restricted endowment funds. Unrestricted net assets include 18 funds that have been designated by the Archbishop (board-designated) to function as endowments. The donor-restricted endowment funds and the board designated funds are collectively referred to as endowment funds. The endowment funds are restricted or designated for a variety of purposes. Net assets associated with endowment funds are classified and reported based on the existence or absence of donor-imposed restrictions.

The Archdiocese has interpreted Georgia's Uniform Prudent Management of Institutional Funds Act (UPMIFA) as requiring the preservation of the fair value of the original gift as of the gift date of the donor-restricted endowment funds absent explicit donor stipulations to the contrary. As a result of this interpretation, the Archdiocese classifies as permanently restricted net assets (a) the original value of gifts donated to the permanent endowment, (b) the original value of subsequent gifts to the permanent endowment, and (c)

ADMINISTRATIVE OFFICES OF THE ARCHDIOCESE OF ATLANTA

Notes to Consolidated Financial Statements June 30, 2010 and 2009

accumulations to the permanent endowment made in accordance with the direction of the applicable donor gift instrument at the time the accumulation is added to the fund. The remaining portion of the donor-restricted endowment fund that is not classified in permanently restricted net assets is classified as temporarily restricted net assets until those amounts are appropriated for expenditure by the Archdiocese in a manner consistent with the standard of prudence prescribed by UPMIFA. In accordance with UPMIFA, the Archdiocese considers the following factors in making a determination to appropriate or accumulate donor-restricted endowment funds:

- 1. The duration and preservation of the fund
- 2. The purposes of the Archdiocese and the donor-restricted endowment fund $% \left(1\right) =\left(1\right) +\left(1\right)$
- 3. General economic conditions
- 4. The possible effect of inflation and deflation
- 5. The expected total return from income and the appreciation of investments
- 6. Other resources of the Archdiocese
- 7. The investment policies of the Archdiocese

Endowment net assets composition by type of fund as of June 30, 2010:

		Temporarily	Permanently	
June 30, 2010	Unrestricted	Restricted	Restricted	Total
Donor-restricted				
endowment funds				
Campus ministry	\$ (381)	\$ 31,663	\$ 135,000	\$ 166,282
Community service	<u> </u>	316,006	1,003,896	1,319,902
Dependent children	-	1,336,253	387,207	1,723,460
Education	(49,036)	9,667,393	32,115,065	41,733,422
Elderly	(1,118)	174,208	183,827	356,917
Operations	(184,973)	58,917	5,085,784	4,959,728
Parishes	(716)	30,942	274,409	304,635
Seminary		1,907,385	3,657,900	5,565,285
•	(236,224)	13,522,767	42,843,088	56,129,631
Board-designated				
endowment funds				
Charitable gift annuity	383,301	-	-	383,301
Clergy welfare	111,650			111,650
Dependent children	114,436			114,436
Donor-advised fund	1,729,796			1,729,796
Education	1,564,743			1,564,743
Operations	1,274,210			1,274,210
Parishes	7,413,857			7,413,857
Retired priests	1,315,107			1,315,107
Seminary	3,489,223			3,489,223
	17,396,323			17,396,323
Total	\$17,160,099	\$13,522,767	\$42,843,088	\$73,525,954

ADMINISTRATIVE OFFICES OF THE ARCHDIOCESE OF ATLANTA

Notes to Consolidated Financial Statements June 30, 2010 and 2009

June 30, 2009 Donor-restricted	Unrestricted	Temporarily Restricted	Permanently Restricted	Total
endowment funds Campus ministry Community service Dependent children Education Elderly Operations Parishes Seminary	(59,442) (9,968) (410,241)	\$ 25,393 259,637 1,149,717 6,982,584 148,094 50,584 7,117 1,794,947	\$ 35,000 1,000,000 387,207 24,328,737 183,827 5,052,100 231,873 3,657,900	\$ 60,393 1,259,637 1,536,924 31,251,879 321,953 4,692,443 238,990 5,452,847
Board-designated	(479,651)	10,418,073	34,876,644	44,815,066
endowment funds Charitable gift annuity				
Clergy welfare	99.117	_	_	99,117
Dependent children	723,741			723,741
Donor-advised fund	,			,
Education	1,200,859			1,200,859
Operations	1,658,739			1,658,739
Parishes	6,577,417			6,577,417
Retired priests	1,166,216			1,166,216
Seminary	3,164,549			3,164,549
	14,590,638			14,590,638
Total	\$14.110.987	\$10.418.073	\$34.876.644	\$59,405,704

Changes in endowment net assets for the years ended June 30, 2010 and 2009:

June 30, 2009	Unrestricted	Temporarily Restricted	Permanently Restricted	Total
Endowment net assets.	Officalificied	restricted	Nestricted	IOtal
beginning of year	\$33,891,045	\$ 2,847,358	\$34,447,623	\$ 71,186,026
Net asset reclassification based on change in law	(14,820,972)	14,820,972		
Endowment net assets, after reclassification Contributions	19,070,073	17,668,330 25,900	34,447,623 428,465	71,186,026 454.365
Transfers to increase		.,	-,	, , , , , , , , , , , , , , , , , , , ,
board designated funds	398,240			398,240
Investment return				
Investment income	511,434	1,422,571	556	1,934,561
Net realized and				
unrealized depreciation	(3,124,332)	(8,235,426)		(11,359,758)
Appropriation of endowment				
net assets for expenditure	(2,264,777)	(942,953)		(3,207,730)
Reclassification of donor	(=,=+ .,)	(= :=,===)		(-,,
restricted endowment funds				
with deficiencies	(479,651)	479,651	_	_
Endowment net assets.	(+13,031)	473,031		
	£14 110 007	£10 410 072	£24.076.644	©EO 40E 704
end of year	<u>\$14,110,987</u>	\$10,418,073	\$34,876,644	\$59,405,704



19

ADMINISTRATIVE OFFICES OF THE ARCHDIOCESE OF ATLANTA

Notes to Consolidated Financial Statements June 30, 2010 and 2009

June 30, 2010	Unrestricted	Temporarily Restricted	Permanently Restricted	<u>Total</u>
Endowment net assets,				
beginning of year	\$14,110,987	\$10,418,073	\$34,876,644	\$59,405,704
Contributions	2,048,972	4,420	7,965,857	10,019,249
Transfers to increase				
board designated funds	303,218			303,218
Investment return				
Investment income	340,864	1,025,816	587	1,367,267
Net realized and				
unrealized appreciation	1,460,967	4,057,755		5,518,722
Appropriation of endowment	, ,	, ,		, ,
net assets for expenditure	(1,348,336)	(1,739,870)		(3.088,206)
Restoration of deficiencies in	(1,010,000)	(1,100,010)		(-,,)
donor-restricted endowment				
funds	243,427	(243.427)	_	_
Endowment net assets,		<u></u>		-
end of year	\$17,160,099	\$13,522,767	\$42,843,088	\$73,525,954

The Archdiocese has adopted investment and spending policies for endowment assets that attempt to provide a predictable stream of funding to programs supported by its endowments while seeking to maintain the purchasing power of the endowment assets. Endowment assets include those assets of donor-restricted funds that the Archdiocese must hold in perpetuity or for a donor-specified period as well as board-designated funds. Under this policy the endowment assets are invested in a manner that is intended to produce a reasonable rate of return under current market conditions with minimal risk.

The Archdiocese's spending policy reflects the fundamental objective of preserving and enhancing the resources of the Archdiocese, both at present and in the future. Current spending and the long term objectives of preserving and enhancing the assets are balanced by considerations given to reasonable expectations of investment returns, contributions, operating expenses, and inflation. The Archdiocese has a policy of appropriating for distribution each year amounts that are required to be distributed under the terms of donor-restricted endowment agreements and amounts needed to fund and subsidize Archdiocesan programs and agencies. In establishing this policy, the Archdiocese considered the long-term expected return on its endowment. Accordingly, over the long term, the Archdiocese expects the current spending policy to allow its endowment to grow at a rate that will maintain the purchasing power of the endowment assets held in perpetuity as well as to provide additional real growth through new gifts and investment return.

ADMINISTRATIVE OFFICES OF THE ARCHDIOCESE OF ATLANTA

Notes to Consolidated Financial Statements June 30, 2010 and 2009

observable inputs and minimize the use of unobservable inputs. The three levels of inputs used to measure fair value are as follows:

Level 1 - Valuations based on unadjusted quoted prices for identical instruments in active markets that are available as of the measurement date

Level 2 - Valuations based on quoted prices in markets that are not active or for which all significant inputs are observable, either directly or indirectly

Level 3 - Valuations based on inputs that are unobservable and significant to the overall fair value measurement.

Cash and cash equivalents, accounts receivable, loans receivable, accounts payable, and deposits payable - carrying amounts approximate fair value based upon the nature of the instrument

Pledges receivable are valued at estimated net realizable value discounted to present value at 3.75%. Change in value includes changes in discount and adjustments to the allowance for uncollectible pledges.

Interest rate swap - fair value determined using a discounted cash flow method based on forward interest rates and expected cash flows.

The following table presents the Archdiocese's fair value hierarchy for the financial assets and liabilities measured at fair value on a recurring basis as of June 30, 2010 and 2009:

June 30, 2010	Total	Level 1	Level 2	Level 3
Investments Short-term investments	\$ 5,648,154	\$ 5,648,154	\$ -	\$ -
U. S. Treasury obligations	19,595,322	15,231,254	4,364,068	-
Marketable equity securities	34,556,957	34,556,957	-	-
Equity mutual funds	15,211,850	15,211,850	40.004.005	-
Marketable debt securities Debt mutual funds	15,957,596	2,572,631	13,384,965	-
Debt mutual funds	229,282 \$91,199,161	229,282 \$73,450,128	\$17,749,033	\$ -
Receivables				
Pledges	\$4,892,499	\$ -	\$ -	\$ 4,892,499
Bequest	7,652,172			7,652,172
	<u>\$12,544,671</u>	<u>\$ -</u>	<u>\$ -</u>	<u>\$12,544,671</u>
Charitable gift annuities payable	\$ 49,732	\$ -	\$ -	\$ 49,732
Interest rate swap liability	\$10,336,441	\$ -	\$ -	\$10,336,441

ADMINISTRATIVE OFFICES OF THE ARCHDIOCESE OF ATLANTA

Notes to Consolidated Financial Statements June 30, 2010 and 2009

Note 9 - Restrictions on net assets

Temporarily restricted net assets and permanently restricted net assets, including donor-restricted endowment funds, are available for the following purposes at June 30, 2010 and 2009:

		June 30, 2010			June 30, 2009	
	Temporarily	Permanently		Temporarily	Permanently	
	Restricted	Restricted	Total	Restricted	Restricted	Total
Campus ministry	\$ 31,663	\$ 135,000	\$ 166,663	\$ 25,393	\$ 35,000	\$ 60,393
College Catholic Centers	-	-	-	211,452	-	211,452
Community service	316,006	1,003,896	1,319,902	259,637	1,000,000	1,259,637
Dependent children	1,336,253	387,207	1,723,460	1,149,717	387,207	1,536,924
Education	9,667,393	32,115,065	41,782,458	6,982,584	24,328,737	31,311,321
Elderly	174,208	183,827	358,035	148,094	183,827	331,921
Operations	58,917	5,085,784	5,144,701	50,584	5,052,100	5,102,684
Parishes	30,942	274,409	305,351	7,117	231,873	238,990
Retired Priests	250,000	-	250,000	250,000	-	250,000
School operations	1,415,546	-	1,415,546	2,268,828	-	2,268,828
Seminary	1,907,385	3,657,900	5,565,285	1,794,947	3,657,900	5,452,847
	\$15,188,313	\$42,843,088	\$58,031,401	\$13,148,353	\$34,876,644	\$48,024,997

Note 10 - Financial Instruments

The Financial Accounting Standards Board (FASB) requires disclosure about financial instruments and related off-balance sheet risk and concentrations of credit risk. The activity of the Administrative Offices of the Archdiocese of Atlanta and its subsidiaries is primarily with the parishes and missions within the Archdiocese, which covers approximately fifty percent of the State of Georgia. The accounts, pledges, and loans receivable from parishes and bonds, notes and mortgages payable are all associated with the parishes or other Archdiocesan activities. Any off-balance sheet risk or credit risk is dependent on the financial support of the parishioners to their local parish and the parishes subsequent support of the Archdiocese.

The Archdiocese places its cash and investments with various financial institutions. However, at times during the year, cash balances exceed the federally insured limits of the Federal Deposit Insurance Corporation. Other financial instruments are reported at amounts which the Archdiocese believes are not materially different from fair value.

Note 11 - Fair value measurements

Generally accepted accounting principles require that certain assets and liabilities be measured at fair value on a recurring basis. For the Archdiocese, the assets and liabilities that are adjusted to fair value on a recurring basis are investments in marketable securities, pledges and bequests receivable, charitable gift annuities payables and interest rate swap agreements. Fair value is defined as the exchange price that would be received for an asset or paid to transfer a liability (an exit price) in the principal or most advantageous market for the asset or liability in an orderly transaction between market participants at the measurement date. Additionally, the inputs used to measure fair value are prioritized based on a three-level hierarchy. This hierarchy requires entities to maximize the use of

ADMINISTRATIVE OFFICES OF THE ARCHDIOCESE OF ATLANTA

Notes to Consolidated Financial Statements June 30, 2010 and 2009

June 30, 2009	Total	Level 1	Level 2	Level 3
Investments				
Short-term investments	\$11,365,692	\$11,365,692	\$ -	\$ -
U.S. Treasury obligations	18,280,527	15,625,627	2,654,900	-
Marketable equity securities	31,337,655	31,337,655	-	-
Equity mutual funds	11,190,509	11,190,509	-	-
Marketable debt securities	14,192,533	-	14,192,533	-
Debt mutual funds	208,399	208,399		
	\$86,575,315	\$69,727,882	\$16,847,433	\$ -
Receivables				
Pledges	\$ 3,882,559	\$ -	\$ -	\$3,882,559
Beguest	-	-	-	-
•	\$ 3,882,559	\$ -	\$ -	\$3,882,559
Charitable gift annuities payable	\$ 20,375	\$ -	\$ -	\$ 20,375
Interest rate swap liability	\$ 7,360,659	\$ -	\$ -	\$7,360,659

The following is a reconciliation of the change in fair value for the year ended June 30, 2010 and 2009 for Level 3:

	Year Ended June 30,	
	2010	2009
Interest rate swap liability		
Liability at beginning of year	\$ 7,360,659	\$3,868,250
Change in value	2,975,782	3,492,409
Liability at end of year	\$10,336,441	\$7,360,659
Pledges receivable		
Receivable at beginning of year	\$ 3,882,559	\$3,241,356
New pledges received	5,424,876	6,523,583
Payments on pledges	(4,676,849)	
Change in value of pledges	261,913	(1,086,754)
Receivable at end of year	<u>\$ 4,892,499</u>	<u>\$3,882,559</u>
Bequest receivable		
Receivable at beginning of year	\$ -	\$ -
New bequest received	7,652,172	φ -
Receivable at end of year	\$7,652,172	\$ -
receivable at end of year	Ψ1,002,112	Ψ -
Charitable gift annuities payable		
Payable at beginning of year	\$ 20,375	\$ -
New contracts issued	30,193	21,127
Payments made to annuitants	(5,364)	(752)
Change in value of charitable gift annuities	4,528	-
Payable at end of year	\$ 49,732	\$ 20,375

ARCHDIOCESE OF ATLANTA / 2010 ANNUAL REPORT

20



ADMINISTRATIVE OFFICES OF THE ARCHDIOCESE OF ATLANTA

Notes to Consolidated Financial Statements June 30, 2010 and 2009

The change in value of the interest rate swap agreements in 2010 and 2009, is attributable to the revaluation of the interest rate swap agreements based on the current market conditions and is included in the change in net assets for the years ended June 30, 2010 and 2009

Considerable judgment is required in interpreting market data to develop the estimates of fair value, and accordingly, the estimates are not necessarily indicative of the amount that the Archdiocese could realize in a current market exchange.

Note 12 - Retirement plans

Clergy retirement plan

On July 1, 1969, the Archdiocese adopted a retirement plan which covers all priests within the Archdiocese. The Archdiocese funding policy is to make contributions to the plan at such times and in such amounts required to keep the plan actuarially sound. Benefits are based on years of service. Contributions are intended to provide not only for benefits attributed to service to-date, but also for those expected to be earned in the future. The Archdiocese expects to contribute approximately \$910,000 to the Plan during the fiscal year ending June 30, 2011.

The annual measurement date is June 30, for the pension benefits. The following table provides further information about the Archdiocese's clergy retirement plan:

015 5 15 100 1	2010	2009
Obligation and Funded Status Projected benefit obligation Plan assets at fair value	\$(13,107,816) 6,945,467	\$(11,771,707) 6,288,173
Funded status	<u>\$ (6,162,349</u>)	<u>\$ (5.483.534</u>)
Accumulated benefit obligation Employer contributions	\$13,107,816 716.974	\$11,771,707 1,512,500
Benefits paid	850,619	657,215

Amounts recognized in the consolidated statement of financial position:

Noncurrent liabilities \$6.162.349 \$5.483.534

ADMINISTRATIVE OFFICES OF THE ARCHDIOCESE OF ATLANTA

Notes to Consolidated Financial Statements June 30, 2010 and 2009

Amounts recognized in the consolidated statements of activities:

Service cost with interest Interest cost Expected return on plan assets Amortization of prior service cost Net periodic pension cost (income)	2010 \$ 351,465 742,598 (445,579) 247,986 \$ 896,470	2009 \$ 318,651 706,118 (459,590) 147,288 \$ 712,467
ner changes in net assets Actuarial (gain) loss Amortization of prior service cost	\$1,092,665 (445,579)	\$1,021,260 (459,590)

The estimated net loss and prior service cost that will be amortized from changes in unrestricted net assets into net periodic benefit cost in 2011 are \$269,076 and \$0, respectively.

The following assumptions were used in accounting for the plan:

	<u>2010</u>	2009
Weighted-average assumptions used to determine		
benefit obligations:		
Discount rate	6.0%	6.5%
Expected return on plan assets	7.5%	7.5%
Future cost of living adjustments	3.0%	3.0%
Weighted-average assumptions used to determine t	he net periodic b	enefit obligations:
Discount rate	6.5%	7.0%
Expected return on plan assets	7.5%	7.5%
Future cost of living adjustments	3.0%	3.0%

Retirement age: Age based retirement rates are given below:

Age	Probability of Retirement
65	33.33%
66-74	15.00%
75+	100.00%

Mortality rates (per 1,000 lives): RP-2000 combined mortality table

Age	<u>Male</u>	Female
20	0.35	0.19
35	0.77	0.48
50	2.14	1.68
60	6.75	5.06

23

Voor Ended June 20

Voor Ended June 20

ADMINISTRATIVE OFFICES OF THE ARCHDIOCESE OF ATLANTA

Notes to Consolidated Financial Statements June 30, 2010 and 2009

Disability: Rates varying by age and service:

<u>Age</u>	<u>Male</u>	<u>Female</u>	
N/A	N/A	N/A	

22

The Archdiocese's overall investment strategy is to achieve a mix of investments for long-term growth and near-term benefit payments with a diversification of asset types, fund strategies, and fund managers. The target allocation for plan assets is 65% equity securities and 35% corporate bonds and U.S. Treasury securities.

The fair values of the Archdiocese's pension plan assets at June 30, 2010 and 2009, by asset category as follows:

June 30, 2010 Short-term investments U.S. Treasury obligations Marketable debt securities Marketable equity securities Equity mutual funds	Total \$ 280,447 1,324,955 859,192 3,578,520 902,353 \$6,945,467	Level 1 \$ 280,447 1,118,541 - 3,578,520 902,353 \$5,879,861	Level 2 \$ - 206,414 859,192 - \$1,065,606	Level 3 \$
June 30, 2009 Cash and cash equivalents	Total \$ 11,405	Level 1 \$ 11,405	Level 2 \$ -	<u>Level 3</u> \$ -
Short-term investments U.S. Treasury obligations Marketable debt securities Marketable equity securities Equity mutual funds	233,057 862,539 910,461 3,562,792 	233,057 684,482 - 3,562,792 	178,057 910,461 - - \$1,088,518	- - - - - - - - -

The Archdiocese's expected rate of return on plan assets is determined by the plan assets' historical long-term investment performance, current asset allocation, and estimates of future long-term returns by asset class.

No plan assets are expected to be returned to the Archdiocese during the fiscal year ending June 30, 2011.

The following benefits are expected to be paid:

Year Ending June 30,	Amount	
2011	\$ 766,528	
2012	772,083	
2013	785,719	
2014	801,755	
2015	818,033	
2016 - 2020	4,300,377	
	\$8.244.495	

ADMINISTRATIVE OFFICES OF THE ARCHDIOCESE OF ATLANTA

Notes to Consolidated Financial Statements June 30, 2010 and 2009

Billings to the parishes and agencies and related pension and administrative expenses, excluding the effects of adopting FASB ASC 715, for clergy retirement are reported in insurance revenues and expenses as follows:

	real Ellueu Julie 30.	
	2010	2009
Pension contributions and administrative expenses	\$ 896,470	\$ 712,467
Billings to parishes and agencies	(551,974)	(512,500)
	\$ 344,496	\$ 199,967

Lay employee retirement plan

Effective July 1, 1982, the Archdiocese amended its plan to change from a defined benefit retirement plan to a defined contribution plan. The plan covers all lay employees within the Archdiocese. Contributions to the amended plan are predetermined amounts based on compensation paid to each lay employee. Benefits under the amended plan are computed based on the pension fund assets. The defined benefit plan was terminated during the year ended June 30, 2009.

The parishes and agencies were billed for their respective share of pension and administrative costs which are included in insurance revenue and expenses as follows:

	real Ellueu Julie 30,	
	2010	2009
Pension contributions and administrative expenses	\$ 3,154,443	\$ 1,702,163
Billings to parishes and agencies	(3,784,171)	(3,648,173)
	\$ (629,728)	\$(1,946,010)

Note 13 - Fund raising cost

The Archdiocese incurred fund raising cost related to the annual appeal campaign of \$374,000 in 2010 and \$350,000 in 2009.

Note 14 - Subsequent events

Management has evaluated subsequent events through November 30, 2010, which is the date the financial statement were available to be issued, for events requiring recording or disclosure in the financial statements for the year ended June 30, 2010.



ADMINISTRATIVE OFFICES OF THE ARCHDIOCESE OF ATLANTA

Parishes, Missions, and Parish Schools Statements of Financial Position - Unaudited

(Amounts in Thousands)

Assets	

7.100010	June 30,	
	2010	2009
Cash in banks	\$ 9,593	\$ 11,667
Funds on deposit with Administrative Office - Archdiocese of Atlanta	55,712	53,614
Investments at fair value	4,250	3,721
Property and equipment	467,965	441,731
Other assets	,	,
Total assets	482 \$538.002	830 \$511.563
Liabilities and Net Assets		
Accounts payable Due to Administrative Offices -	\$ 19,730	\$ 15,103
Archdiocese of Atlanta	77,941	76,909
Total liabilities	97,671	92,012
Net assets Balance, beginning of the year Change in net assets Balance, end of the year	419,551 20,780 440,331	398,694 20,857 419,551
Total liabilities and net assets	<u>\$538,002</u>	<u>\$511,563</u>

ADMINISTRATIVE OFFICES OF THE ARCHDIOCESE OF ATLANTA

Parishes, Missions, and Parish Schools

In addition to the financial statements of the Chancery Office, which were audited by our independent accountants, we also present statements of financial position at June 30, 2010 and 2009, and statements of activities for the years ended June 30, 2010 and 2009, of the parishes, missions, and parish schools of the Archdiocese of Atlanta.

It is important to note that these statements are prepared by the Chancery, from records maintained by the various parishes, missions, and schools and were not audited by independent accountants.

As reported in the statements of financial position, total assets of \$538,002,000 increased by \$26,439,000 during the year ended June 30, 2010. The major portion of this increase is reflected in purchases of land, buildings, and equipment. Land, buildings, and equipment accounts for 87% (\$467,965,000) of the total assets of parishes, missions, and parish schools at June 30, 2010.

The amount due to the Administrative Offices of the Archdiocese of Atlanta totaled \$77,941,000 at June 30, 2010, an increase of \$1,032,000 when compared with the previous year. This debt represents amounts lent to parishes and missions from the "Deposit and Loan Fund" of the administrative offices. The "Deposit and Loan Fund" is funded by parish deposits and amounts borrowed from banks and other financial institutions.

ADMINISTRATIVE OFFICES OF THE ARCHDIOCESE OF ATLANTA

Parishes, Missions, and Parish Schools Statements of Activities - Unaudited

(Amounts in Thousands)

		ed June 30,
Church revenues	2010	2009
Offertory	\$ 84,931	\$ 84,651
Other parish collections	<u>1,114</u>	2,196
	86,045	86,847
Investment income	1,441	1,626
Other income	<u>35,646</u>	38,041
Total revenues	123,132	126,514
Church operating expenses	105,437	106,969
Church net operating income	17,695	19,545
Cost of school operations	(1,298)	(3,372)
Excess of revenues over expenses before		
subsidies and transfers from Administrative Office	16,397	16,173
Subsidies and transfers from Administrative Office	4,383	4,684
Change in net assets	\$20,780	<u>\$20,857</u>

Your Visual Communications Specialist! PRINTING

Digital
Wide Format
Sheet-Fed
Web Offset

CREATIVE

Publication Design
Collateral/Logo Design
Integrated Marketing
Custom Publishing

PROMOTIONAL

Corporate Apparel Gifts/Accessories Event Give-Aways Identity Branding



sales@sauersgroup.com **866-458-5212** www.sauersgroup.com

From Idea to Reality