


### **Balance Sheet Comparison 2016-2017**

	_					1.00	
Assets	07/01/2016		06/30/2017		Net Diff		20 - 10-10
Cash & Investments							1
Checking Acct Wachovia	\$	47,597	\$	47,716	\$	119	
Savings- Capital Reserve		420,362		438,847		18,485	
Savings - Catholic Found./Endow.Funds		55,906		72,247		16,341	
Total Cash & Investments	\$	523,866	\$	558,810	\$	34,944	
Property, Plant & Equipment						100	
Land		90,433		90,433		-	PARISH DEBT
Land Improvements		66,125	2	66,125			
Bldg- Construction In Progress		7,785,798	7	,814,789		28,991	Holy Trinity currently has
Furnishings & Equipment		422,434		437,429		14,995	mortgage balance \$251,036. The mortga
Total Property, Plant & Equipment	\$	8,364,791	\$8	,408,776	\$	43,986	interest rate is 4.5%.
Total Assets	\$	8,888,657	\$8	,967,587	\$	78,930	mortgage interest rate w
							reduced in 2013 fr 5.5%. The mont
Liabilities & Equity							payments for the mortga
Accounts Payable & Accrued Expense							are \$9,790.62.
Net Liabilities		63,911	2	52,933		(10,978)	
Exchange Accounts		194,944		172,643		(22,301)	
Permanent Loan- FF Bldg - Rectory		346,487		251,036		(95,451)	
Total Liabilities	\$	605,342	\$	476,612	\$(	128,730)	
Equity							
Net Asset Activity		205,287		207,660		2,373	
Balance at Beginning of year		8,078,029	8	,283,315		205,286	
Balance at End of Period	\$	8,283,316	\$8	,490,975	\$	207,659	
Total Liabilities & Equity	\$	8,888,657	\$8	,967,587	\$	78,930	7
	_		_		_		



ly has a ice of nortgage 5%. The rate was 3 from monthly nortgage

101 Walt Banks Road • Peachtree City, GA 30269 • (770) 487-7672 • www.holytrinityptc.org

ANNUAL REPORT

# PTC, GA

## **ANNUAL REPORT** July 2016 –June 2017

### HOLYTRINTY

### My Fellow Parishioners,

I have been blessed to witness many positive things in our parish since I arrived as your Pastor in February 2011. I hope that this Annual Report will highlight what I, my fellow Priests, Deacons and dedicated staff have seen.

We have heard from many visitors and have seen that the spirit is alive and thriving at Hoy Trinity. We have also witnessed continued increases in attendance at daily mass, increased participation in Adult Faith Formation programs, increased attendance at missions and participation for special speaker. We also appreciate the enthusiasm and support for the Parish School of Religion programs and support for those is need in our community. Thank you.

On the following pages is our Annual Report for the most recent fiscal year which ended on June 30, 2017. In addition to the financial reports, you will find information on the number of sacraments celebrated, the number of parishioners serviced in our formation and education programs along with a brief Parish history.

This past year our offertory income increased 6.5% or \$169,004 more than the same period last year. Additionally, our expenses also increased 6.5% and net income increased 1.2% over the prior year. We continue to be diligent in managing our expenses by "living within our means" and strive to be good stewards with your generous contributions.

For the fiscal year 2017-2018 our budgeted offertory is 1.4% more than the previous fiscal year actual total offertory. Budgeted expenses are projected to increase due to increased staff and program expenses.

I am also pleased to share with you that this fiscal year we will be renovating both Loretto Hall and the St. Faustina Room. Although the details are still being finalized, I am happy to report that a budget has been submitted and approved by Archbishop Gregory. We will paying for these renovations through a refinance of our existing mortgage and extending our loan term while keeping our monthly mortgage payment the same.

As you review this report, please pray that Our Lord continues to bless the many wonderful people in our parish.

FR gol M Muepty

Rev. John M. Murphy

Pastor

Pastor Rev. John M. Murphy

**Business Manager** Deacon Terry Blind

**Staff Accountant Michelle Gadoury** 

**Finance Council** Rod Arion—Chairman **Ricky Rodriguez** Mike Vanairsdale Sue Zeller

### FY Actual 2016-2017 vs. FY Actual 2015-2016

Offertory **Building Fund/Debt Reduction** Interest Capital Campaign & Annual Appeal Refund **TOTAL INCOME** 

### Expenses

Liturgy Religious Education (Net of Fees Collected) **Parish Activities** Special Ministries & Georgia Bulletin Preschool/Day Care (Net of Tuitions Received) Administration and General **Church Facilities** Archdiocesan Support Catholic Schools Subsidy Capital Expense Stewardship Music Hispanic Ministry/Evangelization TOTAL EXPENSES **NET INCOME / (LOSS)** 

**Balance Sheet Expenses** Mortgage Principal Paid

Offertory Building Fund/Debt Reduction

Other Income & Georgia Bulletin Interest

TOTAL INCOME

### Expenses

Liturgy **Religious Education** Special Ministries & Georgia Bulletin Preschool/Day Care Administration and General **Church Facilities** Archdiocesan Support Catholic Schools Subsidy **Capital Expense** Stewardship Music Hispanic Ministry/Evangelization/Parish Activities **TOTAL EXPENSES** 

**NET INCOME / (LOSS)** 

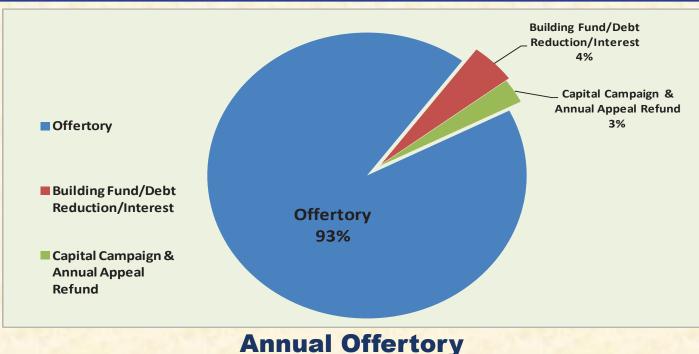
	2016/17	2015/16			
	YTD	YTD	Net	t Change	% Change
\$	2,755,876	\$ 2,586,872	\$	169,005	6.5%
	129,213	138,741		(9,528)	-6.9%
	7,070	7,827		(758)	-9.7%
	81,859	68,608		13,251	19.3%
\$	2,974,018	\$ 2,802,049	\$	171,969	6.1%
\$	26,871	\$ 28,483	\$	(1,613)	-5.7%
	603,999	524,952		79,048	15.1%
	5,999	4,885		1,114	22.8%
	40,912	55,922		(15,011)	-26.8%
	34,636	21,828		12,808	<b>58.7%</b>
	809,398	740,321		69,077	9.3%
	368,065	360,541		7,524	2.1%
	375,801	354,620		21,181	6.0%
	274,402	263,296		11,106	4.2%
	27,429	18,033		9,397	52.1%
	45,375	66,958		(21,583)	-32.2%
	152,393	154,401		(2,008)	-1.3%
	1,078	2,523		(1,445)	-57.3%
\$	2,766,358	\$ 2,596,762	\$	169,596	6.5%
\$	207,660	\$ 205,287	\$	2,373	1.2%
Ψ	201,000	¥ 200,201	Ψ	2,010	1.2/0

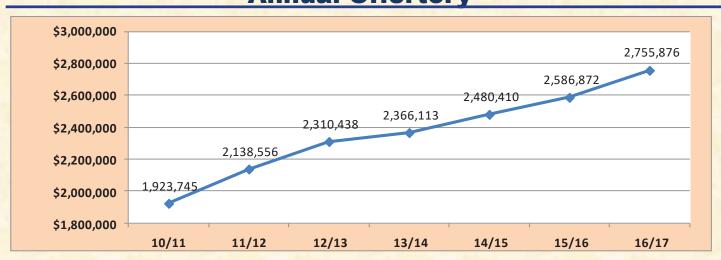
### 95,451 \$ 99,455

### Budget 2017-2018 vs. Budget 2016-2017

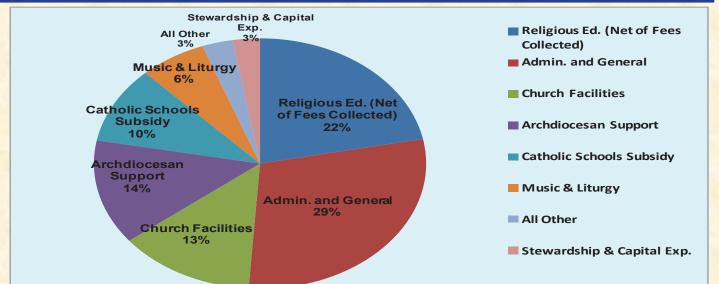
2017-20	18 2	2016-2017			Net Change		
\$ 2,794		2,625,0			169,100		
				Ψ			
120	,000	125,0	000		(5,000)		
83	,300	70,2	200	-	13,100		
6	,800	7,5	500		(700)		
\$ 3,004	,200 \$	2,827,	700	\$	176,500		
\$ 29	,800 \$	31,'	100		(1,300)		
710	,065	600,4	477		109,588		
37	,300	47,8	300		(10,500)		
33	,235	37,0	)95		(3,860)		
901	,520	840,	562		60,958		
335	,150	354,9	960	the second	(19,810)		
394	,742	375,8	801		18,941		
283	,086	274,4	402		8,684		
14	,000	17,5	500		(3,500)		
42	,300	46,0	000		(3,700)		
211	,598	185,	553		26,045		
11	,404	16,4	450		(5,046)		
\$ 3,004	,200 \$	2,827,	700		176,500		
\$	- 4		-				

ANNUAL REPORT





### **Parish Expenditures FY 2016-2017**



### Parish Sources of Income FY 2016-2017



- School.
- Masses at the school were followed by Masses at the Presbyterian Church, Aberdeen Information Center, cafeteria at the NCR company and finally at a warehouse shared with the Lutherans on Dividend Drive.
- November 1976, there were 180 parish families when the land of the current property was purchased.
  - In August 1977, the old rectory was constructed with office space, living guarters for the Pastor and enough lower level space for Mass and meetings.
- On December 7,1980 the church was completed and dedicated by Archbishop Donnellan.
- 1988 the parish built and dedicated Loretto Hall.
- 1996 remodeled and expanded the Sanctuary and also added the Nursery.
- October 4, 2002 Archbishop Donoghue led a ground breaking Ceremony for the Faith Formation Building and current Rectory.
  - August 2003 the current Rectory was completed.
  - 2004 Faith Formation building was completed

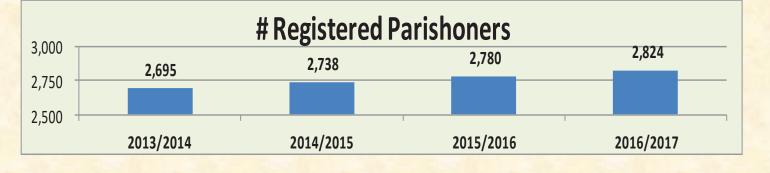
### **Did you know?**

- Church seating capacity 586
- There are 198 "authorized" parking spaces.
- In addition to the offices, Loretto Hall and the St. Faustina Room there are 18 classrooms.
- There are 26 Fire Extinguishers throughout the campus

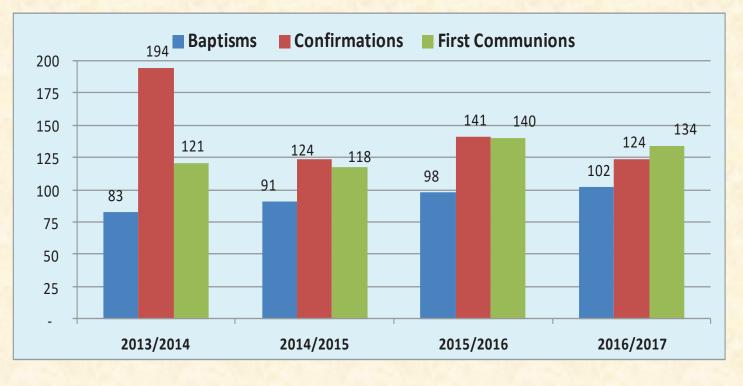
ANNUAL REPORT

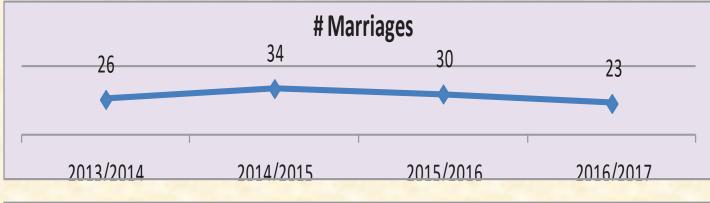
### **Parish History**

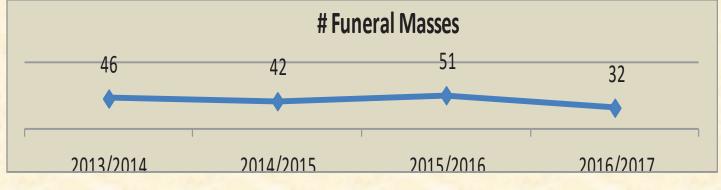
- June 1973, 55 families petitioned the archbishop and Holy Trinity became a
  - For three years weekend Masses were held at Peachtee City Elementary

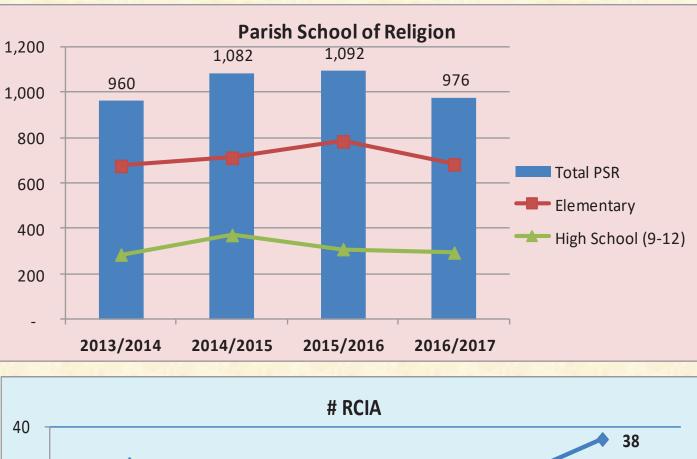


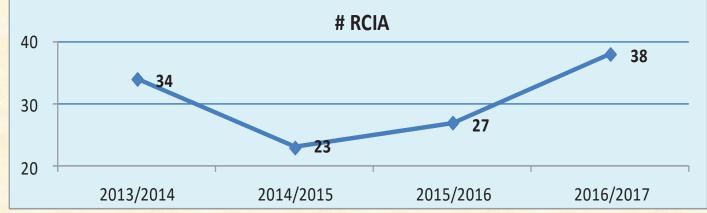
### **Sacraments Celebrated**

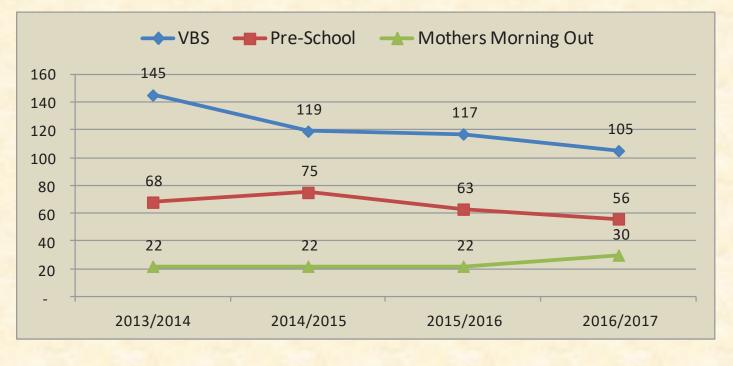












ANNUAL REPORT

### **Christian Formation & Education**

ANNUAL REPORT